

E91640-

base number Finish

Options

Options

1.To build a product code in our configurator select the specify button on the base model # product page

2. To build a manual product code on this datasheet choose from the options listed below in blue font and add the suffix to the base model #

GENERAL

Series: Mini Corniche	
Brand: Platek	
Division: Exterior	
Mounting Type: Recessed	
Mounting Location: In-Ground	
Subcategory: Walk Over	

Mounting Location: In-Ground	
Subcategory: Walk Over	
PHYSICAL	
Shape: Rectangle	
Length (mm): 920	
Length (in): 36 1/4	
Width (mm): 43	

Width (in): 1 1/8 Height (mm): 32

Diffuser: Tempered Glass - 5mm / 3/16" thick

Gasket: Gore-Tex valve to prevent condensation inside the fitting.

Fixture Finish: BLK / WHI / GRY / COR / ANT / BRZ

Fixture Material: Extruded Aluminum

ELECTRICAL

Lamp Type: LED
Total Output Wattage (W): 35
Dimming: Bluetooth technology or DMX
Control Gear: DMX
Driver Included: No
Driver Location: Remote
Driver Type: Constant Current - Universal
Driver Class: Class 2
Input Voltage (V): 120 - 277
Constant Current (MA): 500

LED	
Number of LEDs: 24	
Color Temperature (°K): RGBW	
CRI: >80 CRI	
Lamp Life (hrs): 60000	
Special LEDs offerings: RGBW	

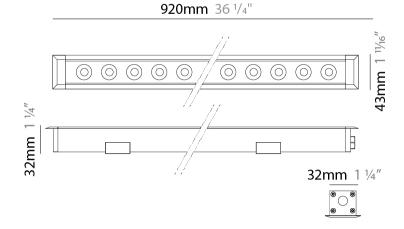
OPTICAL

Optic°: 28 / 47 / ELL

Certified By: Certified for North American Standards	
IP rating: IP65	
IK Rating: IK07	
Bug Rating: B1 U0 G0	

PROJECT	
ТҮРЕ	
SPECIFIER	
QUANTITY	
DATE	



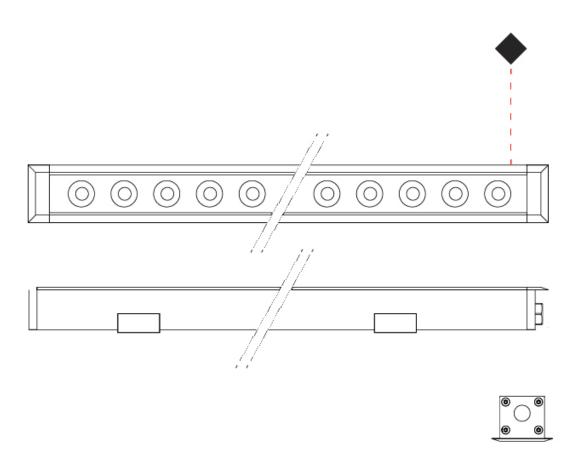






E9I640-

PROJECT
ТУРЕ
SPECIFIER
QUANTITY
DATE







E9Q103-

base number

Finish Options Lens Options

1.To build a product code in our configurator select the specify button on the base model # product page

2. To build a manual product code on this datasheet choose from the options listed below in blue font and add the suffix to the base model #

GENERAL

Series: Mini Corniche	
Brand: Platek	
Division: Exterior	
Mounting Type: Recessed	
Mounting Location: Ceiling	
Subcategory: Downlight	

Mounting Type: Recessed
Mounting Location: Ceiling
Subcategory: Downlight
PHYSICAL
Shape: Rectangle
Length (mm): 620
Length (in): 24 ³ / ₈
Width (mm): 43
Width (in): 1 ⁵ / ₈
Height (mm): 32
Height (in): 1 ¹ / ₄
Ceiling Thickness (mm): 2 - 13
Ceiling Thickness (in): 1/16 - 1/2
Light Distribution: Downlight
Weight (kg): 1.3
Weight (lbs): 2.8
Diffuser: Clear tempered glass
Gasket: Gore-Tex valve to prevent condensation
Fixture Finish: BLK / WHI / GRY / COR / ANT / BRZ
Fixture Material: Extruded Aluminum
<u>Cut-out Measurements: 36mm / 1 7/16" x 610mm / 24"</u>
ELECTRICAL
Lamp Type: LED

ELECTRICAL
Lamp Type: LED
Total Output Wattage (W): 23
Dimming: Bluetooth technology or DMX
Control Gear: DMX
Driver Included: No
Driver Location: Remote
Driver Type: Constant Current - Universal
Driver Class: Class 2
Input Voltage (V): 120 - 277
Constant Current (MA): 500
LED
Color Temperature (°K): PGRW


Color Temperature (*K): RGBW	
CRI: >80 CRI	
Lamp Life (hrs): 60000	
Special LEDs offerings: RGBW	

OPTICAL

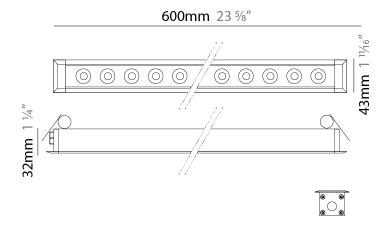
Optic°: 26 / 40 / ELL

RATINGS AND CERTIFICATIONS

Certified By: Certified for North American Standards
IP rating: IP65
IK Rating: IK07
Bug Rating: B1 U0 G0





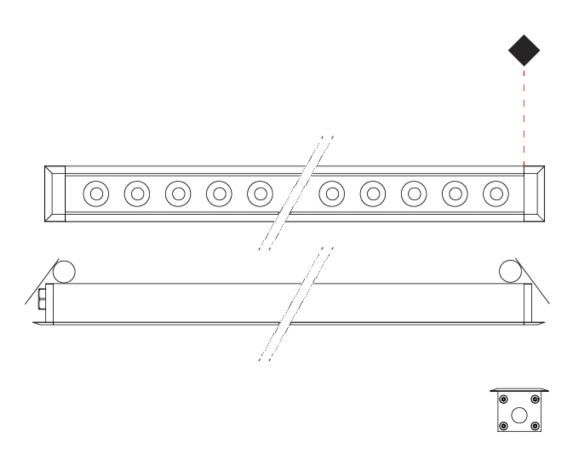






E9Q103-

PROJECT	
ТҮРЕ	
SPECIFIER	
QUANTITY	
DATE	







E9Q1:	10-
-------	-----

base number

Finish Options Lens Options

1.To build a product code in our configurator select the specify button on the base model # product page

2. To build a manual product code on this datasheet choose from the options listed below in blue font and add the suffix to the base model #

GENERAL

Series: Mini Corniche	
Brand: Platek	
Division: Exterior	
Mounting Type: Recessed	
Mounting Location: Ceiling	
Subcategory: Downlight	

Mounting Type: Recessed
Mounting Location: Ceiling
Subcategory: Downlight
PHYSICAL
Shape: Rectangle
Length (mm): 920
Length (in): 36 ¹ / ₄
Width (mm): 43
Width (in): $1\frac{5}{8}$
Height (mm): 32
Height (in): 1 1/4
Ceiling Thickness (mm): 2 - 13
Ceiling Thickness (in): 1/16 - 1/2
Light Distribution: Downlight
Weight (kg): 2
Weight (lbs): 4.4
Diffuser: Clear tempered glass
Gasket: Gore-Tex valve to prevent condensation
Fixture Finish: BLK / WHI / GRY / COR / ANT / BRZ
Fixture Material: Extruded Aluminum
Cut-out Measurements: 36mm / 1 7/16" x 910mm / 35 13/16"
ELECTRICAL
Lamp Type: LED

Cut-out Measurements: 36mm / 1 7/16" x 910mm / 35 13/16"
ELECTRICAL
Lamp Type: LED
Total Output Wattage (W): 35
Dimming: Bluetooth technology or DMX
Control Gear: DMX
Driver Included: No
Driver Location: Remote
Driver Type: Constant Current - Universal
Driver Class: Class 2
Input Voltage (V): 120 - 277
Constant Current (MA): 500
LED
Number of LEDs: 24
Color Temperature (°K): RGBW
CRI: >80 CRI
Lamp Life (hrs): 60000
Special LEDs offerings: RGBW
OPTICAL
Ontic ^o : 26 / 40 / FLI

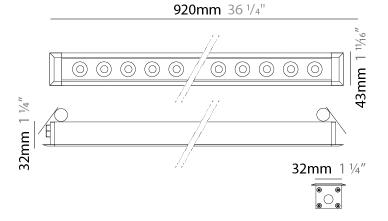
Optic°: 26 / 40 / ELL

RATINGS	CERTIFI	CATIONS

RATINGS AND CERTIFICATIONS
Certified By: Certified for North American Standards
IP rating: IP65
IK Rating: IK07
Bug Rating: B1 U0 G0

PROJECT	
ТҮРЕ	
SPECIFIER	
QUANTITY	
DATE	





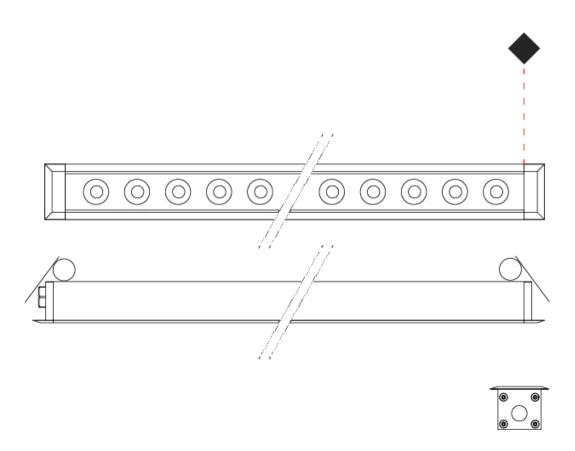


Page 5/24



E9Q110-

PROJECT		
TYPE		
SPECIFIER		
QUANTITY		
DATE		







E9Q111-

base number

Finish Options

Lens Options

1.To build a product code in our configurator select the specify button on the base model # product page

2. To build a manual product code on this datasheet choose from the options listed below in blue font and add the suffix to the base model #

GENERAL

Series: Mini Corniche	
Brand: Platek	
Division: Exterior	
Mounting Type: Recessed	
Mounting Location: Ceiling	
Subcategory: Downlight	

Mounting Location. Centing
Subcategory: Downlight
PHYSICAL
Shape: Rectangle
Length (mm): 120
Length (in): 4 ¾
Width (mm): 43
Width (in): 1 ⁵ / ₈
Height (mm): 32
Height (in): 1 ¹ / ₄
Ceiling Thickness (mm): 2 - 13
Ceiling Thickness (in): 1/16 - 1/2
Light Distribution: Downlight
Installation Requirement: 36mm / 1 7/16" x 110mm / 4 5/16"
Diffuser: Clear tempered glass
Gasket: Gore-Tex valve to prevent condensation
Fixture Finish: BLK / WHI / GRY / COR / ANT / BRZ
Fixture Material: Extruded Aluminum

Fixture Material: Extruded Aluminum
ELECTRICAL
Lamp Type: LED
Total Output Wattage (W): 6
Dimming: Bluetooth technology or DMX
Control Gear: DMX
Driver Included: No
Driver Location: Remote
Driver Type: Constant Current - Universal
Driver Class: Class 2
Input Voltage (V): 120 - 277
Constant Current (MA): 500
LED
Number of LEDs: 4
Color Temperature (°K): RGBW
CDL - 00 CDL

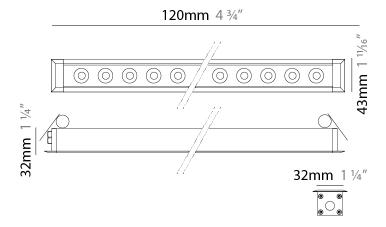
Color Temperature (°K): RGBW
CRI: >80 CRI
Lamp Life (hrs): 60000
Special LEDs offerings: RGBW

OPTICAL

Optic°: 26 / 40 / ELL

PROJECT	
TYPE	
SPECIFIER	
QUANTITY	
DATE	



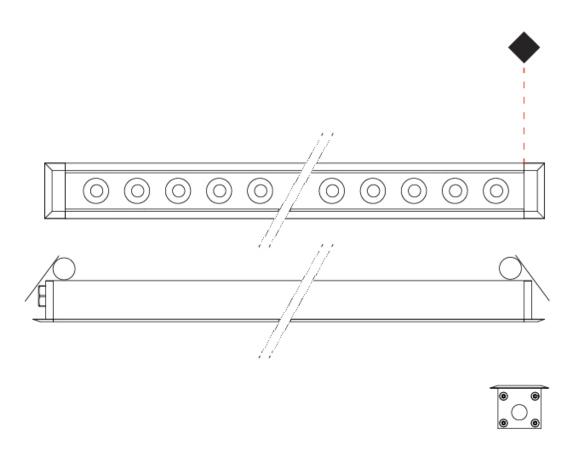






E9Q111-

PROJECT	
ТҮРЕ	
SPECIFIER	
QUANTITY	
DATE	







E9Q112-

base number

Options

Options

1.To build a product code in our configurator select the specify button on the base model # product page

2. To build a manual product code on this datasheet choose from the options listed below in blue font and add the suffix to the base model #

GENERAL

Series: Mini Corniche	
Brand: Platek	
Division: Exterior	
Mounting Type: Recessed	
Mounting Location: Ceiling	
Subcategory: Downlight	

Mounting Location: Ceiling
Subcategory: Downlight
PHYSICAL
Shape: Rectangle
Length (mm): 320
Length (in): 12 ½
Width (mm): 43
Width (in): 1 ⁵ / ₈
Height (mm): 32
Height (in): 1 1/4
Ceiling Thickness (mm): 2 - 13
Ceiling Thickness (in): 1/16 - 1/2
Light Distribution: Downlight
Weight (kg): 0.8
Weight (lbs): 1.76
Diffuser: Clear tempered glass
Gasket: Gore-Tex valve to prevent condensation
Fixture Finish: BLK / WHI / GRY / COR / ANT / BRZ
Fixture Material: Extruded Aluminum
Cut-out Measurements: 36mm / 1 7/16" x 310mm / 12 3/16"
ELECTRICAL

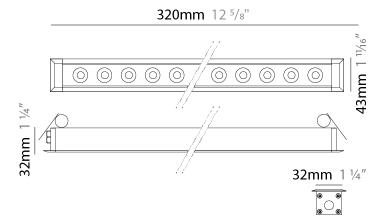
Fixture Material: Extruded Aluminum
Cut-out Measurements: 36mm / 1 7/16" x 310mm / 12 3/16"
ELECTRICAL
Lamp Type: LED
Total Output Wattage (W): 11.5
Dimming: Bluetooth technology or DMX
Control Gear: DMX
Driver Included: No
Driver Location: Remote
Driver Type: Constant Current - Universal
Driver Class: Class 2
Input Voltage (V): 120 - 277
Constant Current (MA): 500
LED
Number of LEDs: 8
Color Temperature (°K): RGBW
CRI: >80 CRI
Lamp Life (hrs): 60000
Special LEDs offerings: RGBW
·

OPTICAL Optic°: 26 / 40 / ELL

RATINGS AND CERTIFICATIONS
Certified By: Certified for North American Standards
IP rating: IP65
IK Rating: IK07
Bug Rating: B1 U0 G0





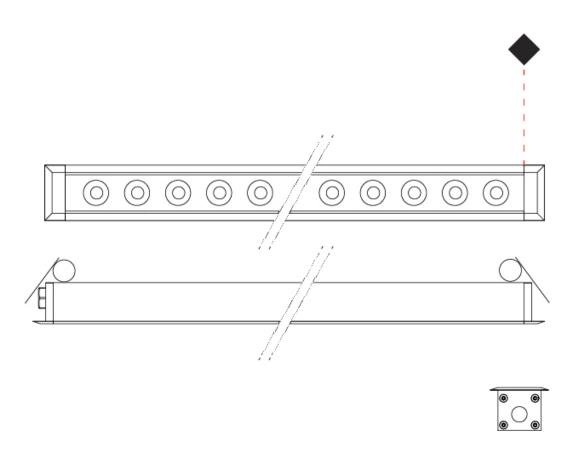






E9Q112-

PROJECT	
ТҮРЕ	
SPECIFIER	
QUANTITY	
DATE	







E9Q114-

base number

Finish Options Lens Options

1.To build a product code in our configurator select the specify button on the base model # product page

2. To build a manual product code on this datasheet choose from the options listed below in blue font and add the suffix to the base model #

GENERAL

Series: Mini Corniche	
Brand: Platek	
Division: Exterior	
Mounting Type: Recessed	
Mounting Location: Ceiling	
Subcategory: Downlight	

Mounting Type: Recessed
Mounting Location: Ceiling
Subcategory: Downlight
PHYSICAL
Shape: Rectangle
Length (mm): 1220
Length (in): 48 ¹ / ₃₂
Width (mm): 43
Width (in): 1 ³ / ₄
Height (mm): 32
Height (in): 1 ¹ / ₄
Ceiling Thickness (mm): 2 - 13
Ceiling Thickness (in): 1/16 - 1/2
Light Distribution: Downlight
Weight (kg): 2.7
Weight (lbs): 5.9
Diffuser: Clear tempered glass
Gasket: Gore-Tex valve to prevent condensation
Fixture Finish: BLK / WHI / GRY / COR / ANT / BRZ
Fixture Material: Extruded Aluminum
Cut-out Measurements: 36mm / 1 7/16" x 1210mm / 47 5/8"
ELECTRICAL
Lamn Tyne: LED

ELECTRICAL
Lamp Type: LED
Total Output Wattage (W): 46
Dimming: Bluetooth technology or DMX
Control Gear: DMX
Driver Included: No
Driver Location: Remote
Driver Type: Constant Current - Universal
Driver Class: Class 2
Input Voltage (V): 120 - 277
Constant Current (MA): 500
LED
Number of LEDs: 32
Color Temperature (°K): RGBW
CRI: >80 CRI
Lamp Life (hrs): 60000
Special LEDs offerings: RGBW
opecial ELDS one ings. Nobii

OPTICAL

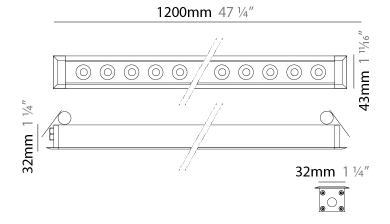
Optic°: 26 / 40 / ELL

RATINGS	AND	CERTIE	ICAT	IONS
KAIINGS	MIND	CERTIF	IVAI	IONS

RATINGS AND CERTIFICATIONS
Certified By: Certified for North American Standards
IP rating: IP65
IK Rating: IK07
Bug Rating: B1 U0 G0

PROJECT		
TYPE		
SPECIFIER		
QUANTITY		
DATE		



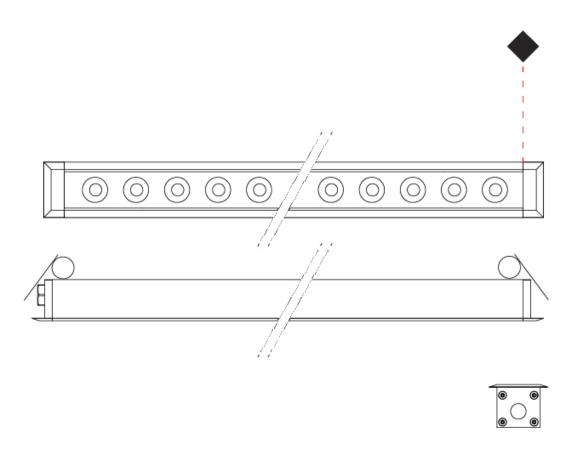






E9Q114-

PROJECT	
TYPE	
SPECIFIER	
QUANTITY	
DATE	







E9W591-

base number

Options

Options

1.To build a product code in our configurator select the specify button on the base model # product page

2. To build a manual product code on this datasheet choose from the options listed below in blue font and add the suffix to the base model #

GENERAL

Series: Mini Corniche	
Brand: Platek	
Division: Exterior	
Mounting Type: Surface	
Mounting Location: Wall	
Subcategory: Wallwash	

Mounting Location: Wall
Subcategory: Wallwash
PHYSICAL
Shape: Rectangle
Length (mm): 100
Length (in): $3^{15}/_{16}$
Width (mm): 32
Width (in): 1 ¹ / ₄
Height (mm): 32
Height (in): 1 1/4
Extension (mm): 55
Extension (in): 2 ³ / ₁₆
Light Distribution: Adjustable / Direct
Weight (kg): 1.2
Weight (lbs): 2.6
Screws: A4 stainless steel
Diffuser: Clear tempered glass
Gasket: Gore-Tex valve to prevent condensation inside the fitting.
Fixture Finish: BLK / WHI / GRY / COR / ANT / BRZ
Fixture Material: Extruded Aluminum

ELECTRICAL
Lamp Type: LED
Total Output Wattage (W): 6
Dimming: Bluetooth technology or DMX
Control Gear: DMX
Driver Included: No
Driver Location: Remote
Driver Type: Constant Current - Universal
Driver Class: Class 2
Input Voltage (V): 120 - 277
Constant Current (MA): 500
LED
Number of LEDs: 4
Color Temperature (°K): PCRW

Color Temperature (°K): RGBW CRI: >80 CRI Lamp Life (hrs): 60000 Special LEDs offerings: RGBW

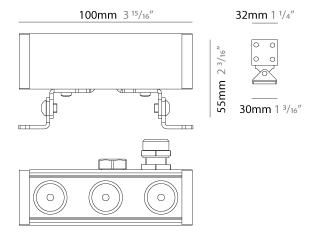
OPTICAL

Optic°: 26 / 40 / ELL

RATINGS AND CERTIFICATIONS
Certified By: Certified for North American Standards
IP rating: IP65
IK Rating: IK07
Bug Rating: B1 U0 G0

PROJECT	
ТҮРЕ	
SPECIFIER	
QUANTITY	
DATE	



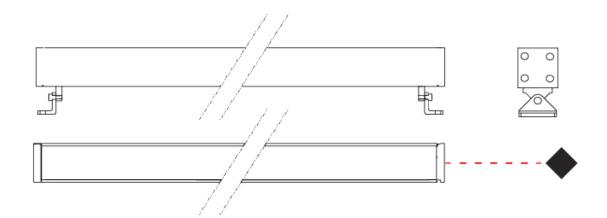






E9W591-

PROJECT	
TYPE	
SPECIFIER	
QUANTITY	
DATE	







E9W592-

base number

Finish Options

Lens Options

1.To build a product code in our configurator select the specify button on the base model # product page

2. To build a manual product code on this datasheet choose from the options listed below in blue font and add the suffix to the base model #

GENERAL

Series: Mini Corniche	
Brand: Platek	
Division: Exterior	
Mounting Type: Surface	
Mounting Location: Wall	
Subcategory: Wallwash	

Mounting Location: Wall
Subcategory: Wallwash
PHYSICAL
Shape: Rectangle
Length (mm): 300
Length (in): 11 13/16
Width (mm): 32
Width (in): 1 ¹ / ₄
Extension (mm): 55
Extension (in): 2 ³ / ₁₆
Light Distribution: Adjustable / Direct
Weight (kg): 1.2
Weight (lbs): 2.6
Screws: A4 stainless steel
Diffuser: Clear tempered glass
Gasket: Gore-Tex valve to prevent condensation inside the fitting.
Fixture Finish: BLK / WHI / GRY / COR / ANT / BRZ
Fixture Material: Extruded Aluminum
ELECTRICAL
. T . I ED

ELECTRICAL
Lamp Type: LED
Total Output Wattage (W): 11.5
Dimming: Bluetooth technology or DMX
Driver Included: No
Driver Location: Remote
Driver Type: Constant Current - Universal
Driver Class: Class 2
Input Voltage (V): 120 - 277
Constant Current (MA): 500
LED
Number of LEDs: 8

LED	
Number of LEDs: 8	
Color Temperature (°K): RGBW	
CRI: >80 CRI	
Lamp Life (hrs): 60000	
Special LEDs offerings: RGBW	

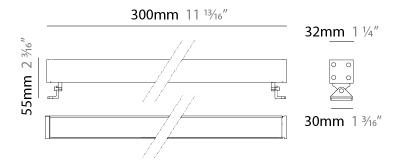
OPTICAL

Optic°: 26 / 40 / ELL

KATINGS AND CERTIFICATIONS
Certified By: Certified for North American Standards
IP rating: IP65
IK Rating: IK07
Bug Rating: B1 U0 G0

PROJECT	
TYPE	
SPECIFIER	
QUANTITY	
DATE	



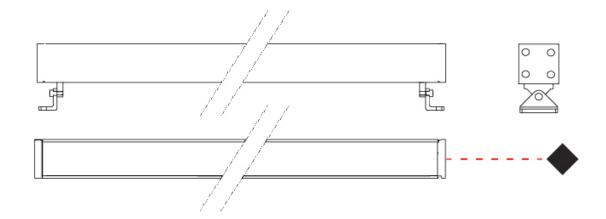






E9W592-

PROJECT	
YPE	
PECIFIER	_
QUANTITY	_
ATE	_







	リヒヘつ
F9W	15UZ_

base number

Finish	
Options	

Lens Options

1.To build a product code in our configurator select the specify button on the base model # product page

2. To build a manual product code on this datasheet choose from the options listed below in blue font and add the suffix to the base model #

GENERAL

Series: Mini Corniche
Brand: Platek
Division: Exterior
Mounting Type: Surface
Mounting Location: Wall
Subcategory: Wallwash

Mounting Type: Surface Mounting Location: Wall Subcategory: Wallwash PHYSICAL Shape: Rectangle Length (mm): 600 Length (in): 23 \(^{5}\)_{8} Width (mm): 32 Width (in): 1 \(^{1}\)_{4} Height (mm): 32 Height (in): 1 \(^{1}\)_{4} Extension (mm): 55 Extension (in): 2 \(^{3}\)_{16} Light Distribution: Adjustable / Direct Weight (kg): 1.8 Weight (lbs): 4.0 Screws: A4 stainless steel Diffuser: Clear tempered glass Gasket: Gore-Tex valve to prevent condensation inside the fitting. Fixture Finish: BLK / WHI / GRY / COR / ANT / BRZ Fixture Material: Extruded Aluminum	
Subcategory: Wallwash PHYSICAL Shape: Rectangle Length (mm): 600 Length (in): 23 $\frac{5}{6}$ Width (mm): 32 Width (in): 1 $\frac{1}{4}$ Height (mm): 32 Height (in): 1 $\frac{1}{4}$ Extension (mm): 55 Extension (in): 2 $\frac{3}{16}$ Light Distribution: Adjustable / Direct Weight (kg): 1.8 Weight (lbs): 4.0 Screws: A4 stainless steel Diffuser: Clear tempered glass Gasket: Gore-Tex valve to prevent condensation inside the fitting. Fixture Finish: BLK / WHI / GRY / COR / ANT / BRZ	Mounting Type: Surface
PHYSICAL Shape: Rectangle Length (mm): 600 Length (in): 23 $\frac{5}{6}$ Width (mm): 32 Width (in): 1 $\frac{1}{4}$ Height (mm): 32 Height (in): 1 $\frac{1}{4}$ Extension (mm): 55 Extension (in): 2 $\frac{3}{16}$ Light Distribution: Adjustable / Direct Weight (kg): 1.8 Weight (lbs): 4.0 Screws: A4 stainless steel Diffuser: Clear tempered glass Gasket: Gore-Tex valve to prevent condensation inside the fitting. Fixture Finish: BLK / WHI / GRY / COR / ANT / BRZ	Mounting Location: Wall
Shape: Rectangle Length (mm): 600 Length (in): $23\frac{5}{8}$ Width (mm): 32 Width (in): $1\frac{1}{4}$ Height (mm): 32 Height (in): $1\frac{1}{4}$ Extension (mm): 55 Extension (in): $2\frac{3}{16}$ Light Distribution: Adjustable / Direct Weight (kg): 1.8 Weight (kg): 4.0 Screws: 44 stainless steel Diffuser: Clear tempered glass Gasket: Gore-Tex valve to prevent condensation inside the fitting. Fixture Finish: $8LK / WHI / GRY / COR / ANT / BRZ$	Subcategory: Wallwash
Length (mm): 600 Length (in): 23 $\frac{7}{6}$ Width (mm): 32 Width (in): 1 $\frac{1}{4}$ Height (mm): 32 Height (in): 1 $\frac{1}{4}$ Extension (mm): 55 Extension (in): 2 $\frac{3}{16}$ Light Distribution: Adjustable / Direct Weight (kg): 1.8 Weight (lbs): 4.0 Screws: A4 stainless steel Diffuser: Clear tempered glass Gasket: Gore-Tex valve to prevent condensation inside the fitting. Fixture Finish: BLK / WHI / GRY / COR / ANT / BRZ	PHYSICAL
Length (in): 23 $\frac{5}{6}$ Width (mm): 32 Width (in): 1 $\frac{1}{7}$ Height (in): 1 $\frac{1}{7}$ Height (in): 1 $\frac{1}{4}$ Extension (mm): 55 Extension (in): 2 $\frac{3}{7}$ Extension (in): 2 $\frac{3}{7}$ Light Distribution: Adjustable / Direct Weight (kg): 1.8 Weight (lbs): 4.0 Screws: A4 stainless steel Diffuser: Clear tempered glass Gasket: Gore-Tex valve to prevent condensation inside the fitting. Fixture Finish: BLK / WHI / GRY / COR / ANT / BRZ	Shape: Rectangle
Width (mm): 32 Width (in): 1 ½ Height (mm): 32 Height (in): 1 ½ Extension (mm): 55 Extension (in): 2 ¾ Eight Distribution: Adjustable / Direct Weight (kg): 1.8 Weight (lbs): 4.0 Screws: A4 stainless steel Diffuser: Clear tempered glass Gasket: Gore-Tex valve to prevent condensation inside the fitting. Fixture Finish: BLK / WHI / GRY / COR / ANT / BRZ	Length (mm): 600
Width (in): 1 \(\frac{1}{4} \) Height (mm): 32 Height (in): 1 \(\frac{1}{4} \) Extension (mm): 55 Extension (in): 2 \(\frac{3}{16} \) Light Distribution: Adjustable / Direct Weight (kg): 1.8 Weight (lbs): 4.0 Screws: A4 stainless steel Diffuser: Clear tempered glass Gasket: Gore-Tex valve to prevent condensation inside the fitting. Fixture Finish: BLK / WHI / GRY / COR / ANT / BRZ	Length (in): 23 ⁵ / ₈
Height (mm): 32 Height (in): 1 ¹ / ₄ Extension (mm): 55 Extension (in): 2 ³ / ₁₆ Light Distribution: Adjustable / Direct Weight (kg): 1.8 Weight (lbs): 4.0 Screws: A4 stainless steel Diffuser: Clear tempered glass Gasket: Gore-Tex valve to prevent condensation inside the fitting. Fixture Finish: BLK / WHI / GRY / COR / ANT / BRZ	Width (mm): 32
Height (in): 1 ½ Extension (mm): 55 Extension (in): 2 ¾ Extension	Width (in): 1 1/4
Extension (mm): 55 Extension (in): 2 ³ / ₁₆ Light Distribution: Adjustable / Direct Weight (kg): 1.8 Weight (lbs): 4.0 Screws: A4 stainless steel Diffuser: Clear tempered glass Gasket: Gore-Tex valve to prevent condensation inside the fitting. Fixture Finish: BLK / WHI / GRY / COR / ANT / BRZ	Height (mm): 32
Extension (in): 2 $\frac{3}{16}$ Light Distribution: Adjustable / Direct Weight (kg): 1.8 Weight (lbs): 4.0 Screws: A4 stainless steel Diffuser: Clear tempered glass Gasket: Gore-Tex valve to prevent condensation inside the fitting. Fixture Finish: BLK / WHI / GRY / COR / ANT / BRZ	Height (in): 1 1/4
Light Distribution: Adjustable / Direct Weight (kg): 1.8 Weight (lbs): 4.0 Screws: A4 stainless steel Diffuser: Clear tempered glass Gasket: Gore-Tex valve to prevent condensation inside the fitting. Fixture Finish: BLK / WHI / GRY / COR / ANT / BRZ	Extension (mm): 55
Weight (kg): 1.8 Weight (lbs): 4.0 Screws: A4 stainless steel Diffuser: Clear tempered glass Gasket: Gore-Tex valve to prevent condensation inside the fitting. Fixture Finish: BLK / WHI / GRY / COR / ANT / BRZ	Extension (in): 2 ½
Weight (lbs): 4.0 Screws: A4 stainless steel Diffuser: Clear tempered glass Gasket: Gore-Tex valve to prevent condensation inside the fitting. Fixture Finish: BLK / WHI / GRY / COR / ANT / BRZ	Light Distribution: Adjustable / Direct
Screws: A4 stainless steel Diffuser: Clear tempered glass Gasket: Gore-Tex valve to prevent condensation inside the fitting. Fixture Finish: BLK / WHI / GRY / COR / ANT / BRZ	Weight (kg): 1.8
Diffuser: Clear tempered glass Gasket: Gore-Tex valve to prevent condensation inside the fitting. Fixture Finish: BLK / WHI / GRY / COR / ANT / BRZ	Weight (lbs): 4.0
Gasket: Gore-Tex valve to prevent condensation inside the fitting. Fixture Finish: BLK / WHI / GRY / COR / ANT / BRZ	Screws: A4 stainless steel
Fixture Finish: BLK / WHI / GRY / COR / ANT / BRZ	Diffuser: Clear tempered glass
	Gasket: Gore-Tex valve to prevent condensation inside the fitting.
Fixture Material: Extruded Aluminum	Fixture Finish: BLK / WHI / GRY / COR / ANT / BRZ
	Fixture Material: Extruded Aluminum
ELECTRICAL	ELECTRICAL

ELECTRICAL
Lamp Type: LED
Total Output Wattage (W): 23
Dimming: Bluetooth technology or DMX
Control Gear: DMX
Driver Included: No
Driver Location: Remote
Driver Type: Constant Current - Universal
Driver Class: Class 2
Input Voltage (V): 120 - 277
Constant Current (MA): 500
LED

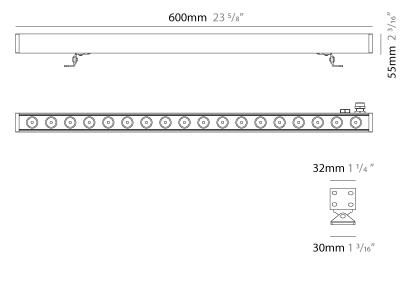
Driver Class: Class 2
Input Voltage (V): 120 - 277
Constant Current (MA): 500
LED
Number of LEDs: 16
Color Temperature (°K): RGBW
CRI: >80 CRI
Lamp Life (hrs): 60000
Special LEDs offerings: RGBW
OPTICAL Optic% 26 140 / FLI

Optic°: 26 / 40 / ELL

IP rating: IP65	
IK Rating: IK07	
Bug Rating: B1 U0 G0	

PROJECT		
ГҮРЕ		
SPECIFIER		
QUANTITY		
DATE		



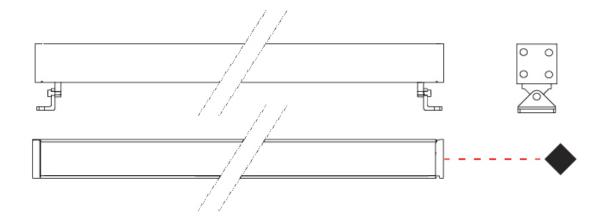






E9W593-

PROJECT	
YPE	
SPECIFIER	
QUANTITY	
DATE	







E9W612-

base number

Options

Options

1.To build a product code in our configurator select the specify button on the base model # product page

2. To build a manual product code on this datasheet choose from the options listed below in blue font and add the suffix to the base model #

GENERAL

Series: Mini Corniche	
Brand: Platek	
Division: Exterior	
Mounting Type: Surface	
Mounting Location: Wall	
Subcategory: Wallwash	

DIVISION: Exterior	
Mounting Type: Surface	
Mounting Location: Wall	
Subcategory: Wallwash	
PHYSICAL	
Shape: Rectangle	
Length (mm): 900	
Length (in): $35\frac{7}{16}$	
Width (mm): 32	
Width (in): 1 1/4	
Height (mm): 32	
Height (in): 1 1/4	
Extension (mm): 55	
Extension (in): 2 ³ / ₁₆	
Light Distribution: Adjustable / Direct	
Weight (kg): 2.2	
Weight (lbs): 4.8	
Screws: A4 stainless steel	
Diffuser: Clear tempered glass	
Gasket: Gore-Tex valve to prevent condensation inside the fitting.	
Fixture Finish: BLK / WHI / GRY / COR / ANT / BRZ	
Fixture Material: Extruded Aluminum	
ELECTRICAL	
Lamp Type: LED	

Lamp Type: LED	
Total Output Wattage (W): 35	
Dimming: Bluetooth technology or DMX	
Control Gear: DMX	
Driver Included: No	
Driver Location: Remote	
Driver Type: Constant Current - Universal	
Driver Class: Class 2	
Input Voltage (V): 120 - 277	
Constant Current (MA): 500	
LED	
Number of LEDs: 24	
Color Temperature (°K): RGBW	
CDL - 00 CDL	

Number of LEDS. 24	
Color Temperature (°K): RGBW	
CRI: >80 CRI	
Lamp Life (hrs): 60000	
Special LEDs offerings: RGBW	

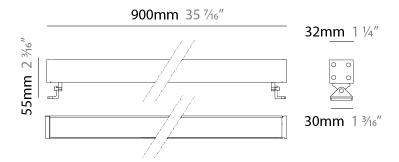
OPTICAL

Optic°: 26 / 40 / ELL

RATINGS AND CERTIFICATIONS
Certified By: Certified for North American Standards
IP rating: IP65
IK Rating: IK07
Bug Rating: B1 U0 G0

PROJECT	
ТҮРЕ	
SPECIFIER	
QUANTITY	
DATE	



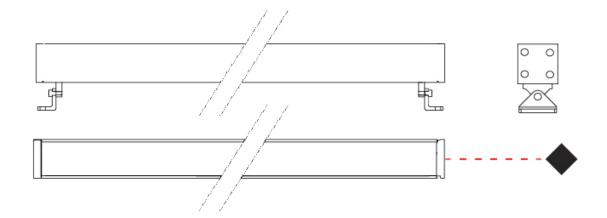






E9W612-

PROJECT		
TYPE		
SPECIFIER		
QUANTITY		
DATE		







F	٩V	16	1	2_
E:	7 V	v o	1	э-

base number

Fi	nish
0	ptions

1.To build a product code in our configurator select the specify button on the base model # product page

2. To build a manual product code on this datasheet choose from the options listed below in blue font and add the suffix to the base model #

GENERAL

Series: Mini Corniche	
Brand: Platek	
Division: Exterior	
Mounting Type: Surface	
Mounting Location: Wall	
Subcategory: Wallwash	

Mounting Type: Surface
Mounting Location: Wall
Subcategory: Wallwash
PHYSICAL
Shape: Rectangle
Length (mm): 1200
Length (in): 47 1/4
Width (mm): 32
Width (in): 1 1/4
Height (mm): 32
Height (in): 1 1/4
Extension (mm): 55
Extension (in): $2\frac{3}{16}$
Light Distribution: Adjustable / Direct
Weight (kg): 2.5
Weight (lbs): 5.5
Screws: A4 stainless steel
Diffuser: Clear tempered glass
Gasket: Gore-Tex valve to prevent condensation inside the fitting.
Fixture Finish: BLK / WHI / GRY / COR / ANT / BRZ

Fixture Material: Extruded Aluminum

ELECTRICAL
Lamp Type: LED
Total Output Wattage (W): 46
Dimming: Bluetooth technology or DMX
Control Gear: DMX
Driver Included: No
Driver Location: Remote
Driver Type: Constant Current - Universal
Driver Class: Class 2
Input Voltage (V): 120 - 277
Constant Current (MA): 500

Constant Current (MA): 500
LED
Number of LEDs: 32
Color Temperature (°K): RGBW
CRI: >80 CRI
Lamp Life (hrs): 60000
Special LEDs offerings: RGBW
OPTICAL

Optic°: 26 / 40 / ELL

KATINGS AND CERTIFICATIONS		
Certified By: Certified for North American Standards		
IP rating: IP65		
IK Rating: IK07		
Bug Rating: B1 U0 G0		

PROJECT		
TYPE		
SPECIFIER		
QUANTITY		
DATE		


1200mm 47 ¹ / ₄ "	" ' ' ' '
000000000000000000000000000000000000000	000000
	32mm 1 1/4"
	30mm 1 ³ / ₁₆ "





E9W613-

PROJECT	
ТҮРЕ	
SPECIFIER	
QUANTITY	
DATE	







MINI CORNICHE


PROJECT	
TYPE	
SPECIFIER	
QUANTITY	
DATE	

Fixture Finish













Digital: Not all screens are calibrated the same, and therefore, colors will appear differently between screens. **Physical:** When texture is involved, there will be variations in color, character and tone within a product series and between product families.





MINI CORNICHE

PROJECT		
TYPE		
SPECIFIER		
QUANTITY		
DATE		

LEGEND

T T	Var tr		a × n		special LED (upon request) PGP_PGPW_tunable
<u></u>	floor-mounted	Á	pivotable	⊛	special LED (upon request) RGB, RGBW, tunable, gold+, meat+, art+, fashion+
7	wall and ceiling: recessed and surface mounted	S	rotating	0	warm dim / natural dimming LED
\uparrow	ceiling-mounted and wall-mounted	Œ	illuminate tilted	0	rechargeable battery powered
\rightarrow	wall-mounted	T	color of suspension cable	THESE	fixture with natural vivid LED (upon request)
Y	omni-directional light distribution	← …	length of suspension cable	CRI	color rendering index
	direct light distribution		reflector degree selection	(K)	color temperature
	direct/indirect light distribution	s s	super spot	LM	lumen (luminous flux)
Y	indirect light distribution	*	lens	₩)	efficacy (lumens per watt)
	asymmetric light distribution	8	lens pack	UGR	Unified Glare Rating (UGR) range from 5-40
	aura light distribution	0	shine ring	*	marine grade (AISI 316 stainless steel)
R	round wall or ceiling cut-out	0	integrated shine ring with diffuser	3	walk on
Z)	square wall or ceiling cut-out		free individual colors 01-29	②	drive on
4	the supplied jig specifies the cutout dimensions	Ċ	individual colors: 00 (free of charge), 01-25 (extra charge)	DSC	Dark Sky Compliance
□ +,+	minimum distance (meters) lamp - object	•	luminaire part to be colored (F1)	Ġ	Americans with Disabilities Act (less than 4" off the wall located between 27"-84" from floor)
$\hat{\perp}$	recessed depth		luminaire part to be colored (F2)		lamp protected against explosion
1	ceiling thickness in mm		luminaire part to be colored (F3)		blown glass using traditional methods by master glass blower
1	ceiling thickness selection		luminaire part to be colored (F4)	()	acoustic material
	dimmable DP (phase), DV (0-10V), DD (dali), DS (step-dim)	•	luminaire part to be colored (F5)		protection class I, protection insulation
<u>جه</u>	included or excluded LED driver/transformer/ control gear	•	color of 3-circuit adaptor		protection class II, protection insulation
8	separately switchable	\odot	indirect diffuser	. (II)	ETL Certified to UL and CSA Standards
9	sensor	O	direct diffuser	։ (Մ) «s	UL Certified to UL and CSA Standards
	remote control	1	ball-proof (upon request)	(1)	CSA Certified to UL and CSA Standards
9	available upon request	O	accessory	(Z)	Certified for North American Standards

IP RATING

IP20	protected against ingress of solid bodies greater than 12.5mm (finger)
IP33	protected against ingress of solid bodies greater than 2.5mm protected against sprays of water up to 60 degrees from the vertical (rain)
IP40	protected against ingress of solid bodies greater than 1mm (wire) no protection against the ingress of moisture
IP43	protected against ingress of solid bodies greater than 1mm (wire) protected against sprays of water up to 60 degrees from the vertical (rain)
IP44	protected against ingress of solid bodies greater than 1mm (wire) protected against water splashed from all directions
IP54	protected against limited ingress of dust (wet rooms/covered outdoor areas) protected against water splashed from all directions
IP65	protected against ingress of dust protected against jets of water
IP66	protected against ingress of dust protected against powerful jets of water or heavy seas
IP67	protected against ingress of dust protected against immersion of water between 15cm - 1m for 30 minutes
IP68	protected against ingress of dust protected against immersion of water under pressure for long periods

IK RATING

above the surface)

IK02	above the surface)
IK03	protected against 0.35 joules impact (equivalent to 0.25kg mass dropped from 140mm above the surface)
IK04	protected against 0.5 joules impact (equivalent to 0.25kg mass dropped from 200mm above the surface) $$
IK05	protected against 0.7 joules impact (equivalent to 0.25kg mass dropped from 280mm above the surface)
IKO6	protected against 1 joules impact (equivalent to 0.25kg mass dropped from 400mm above the surface)
IK07	protected against 2 joules impact (equivalent to 0.5kg mass dropped from 400mm above the surface) $$
IK08	protected against 5 joules impact (equivalent to 1.7kg mass dropped from 300mm above the surface) $$
IK09	protected against 10 joules impact (equivalent to 5.0kg mass dropped from 200mm above the surface)

protected against 20 joules impact (equivalent to 5.0kg mass dropped from 400mm above the surface)

protected against 0.14 joules impact (equivalent to 0.25kg mass dropped from 56mm

protected against 0.2 joules impact (equivalent to 0.25kg mass dropped from 80mm